## MONTHLY REPORT

## ON

## Natural Gas Production, Availability and Consumption

# April 2018





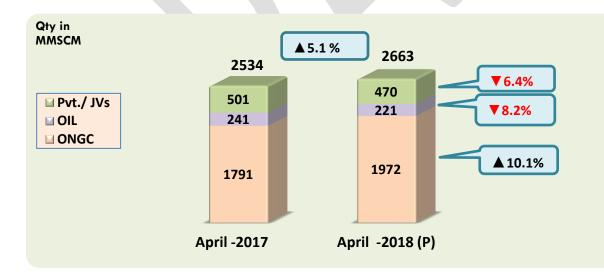
पेट्रोलियम योजना एवं विश्लेषण प्रकोष्ठ (पेट्रोलियम एवं प्राकृतिक गैस मंत्रालय) Petroleum Planning & Analysis Cell (Ministry of Petroleum & Natural Gas)



### **Petroleum Planning & Analysis Cell**

#### Monthly Report on Natural gas production, availability and consumption – April 2018

- 1. Highlights of the report for the month of April 2018 are as follows:
  - Gross production for the month of April 2018 was 2663 MMSCM (increase of 5.1% over the corresponding month of the previous year).
  - Total import of RLNG for the month of April 2018 was 2280 MMSCM (increase of 4.5% over the corresponding month of the previous year).
  - Natural gas available for sale for the month of April 2018 was 4394 MMSCM (increase of 5.6% over the corresponding month of the previous year).
  - Total consumption for the month of April 2018 was 4412 MMSCM. Major consumers were fertilizer (27%), power (24%), CGD (17%), refinery (14%) and petrochemicals (6%). RLNG accounted for 51.2% of total gas consumption in the country.



#### 2. Domestic Natural Gas Gross Production:

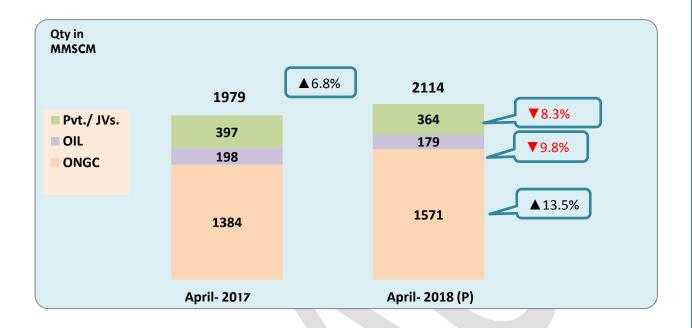
#### 3. Domestic Natural Gas Net Production for Sale:

Natural Gas producing companies use some quantity of gas for their own use as internal consumption while some quantity of gas is flared as a part of technical requirement. After flare, loss and internal consumption by gas producing companies, the net production for sale of gas to



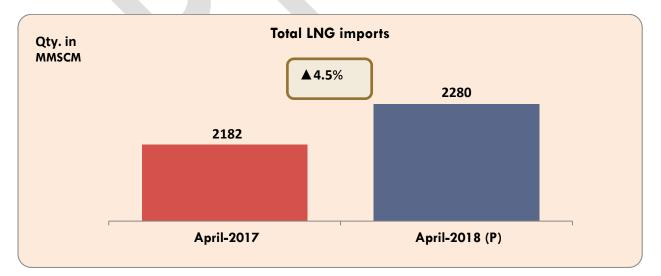
## Petroleum Planning & Analysis Cell

consuming sectors like power, fertilizer, CGD, refinery, petrochemicals etc. was approximately 79.4% of the gross production during April 2018.



#### 4. LNG imports:

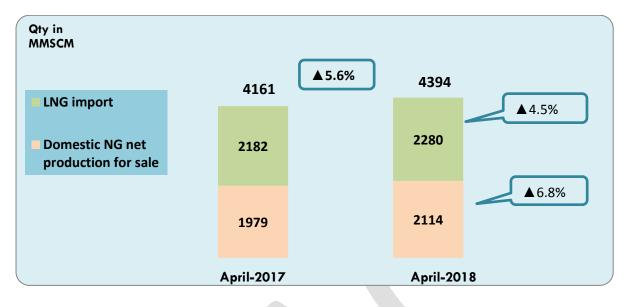
LNG was procured during the month by Petronet LNG Ltd., GAIL (India) Ltd., Gujarat State Petroleum Corporation Ltd., Reliance Industries Limited, Torrent Power Limited and Bharat Petroleum Corporation Limited.



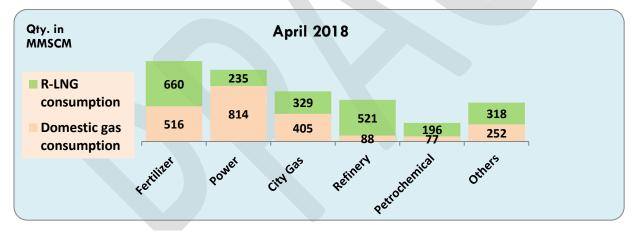


### Petroleum Planning & Analysis Cell

#### 5. Total Natural Gas Available for Sale:



#### 6. Sectoral Consumption of Natural Gas:



Total consumption during the month of April 2018 was 4412 MMSCM.