## मासिक रिपोर्ट

## MONTHLY REPORT

# प्राकृतिक गैस उत्पादन, उपलब्धता और खपत

Natural Gas Production, Availability and Consumption

जून 2018 / June 2018






पेट्रोलियम योजना एवं विश्लेषण प्रकोष्ठ (पेट्रोलियम और प्राकृतिक गैस मंत्रालय) Petroleum Planning & Analysis Cell (Ministry of Petroleum & Natural Gas)



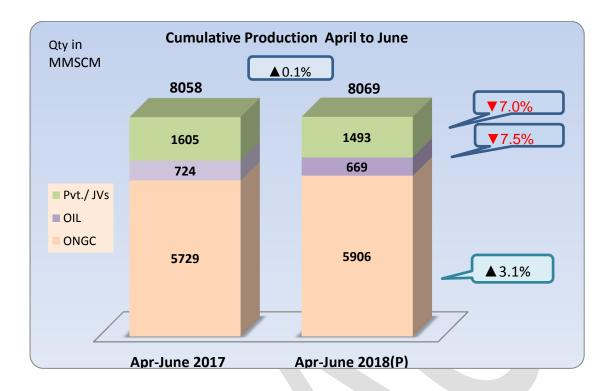
# Monthly Report on Natural gas production, availability and consumption – June 2018

- 1. Highlights of the report for the month of June 2018 are as follows:
- Gross production for the month of June 2018 was 2678 MMSCM (decrease of 2.8% over the corresponding month of the previous year).
- Total import of RLNG for the month of June 2018 was 2430 MMSCM (increase of 34.2% over the corresponding month of the previous year).
- Natural gas available for sale for the month of June 2018 was 4540 MMSCM (increase of 12.7% over the corresponding month of the previous year).
- Total consumption for the month of June 2018 was 4521 MMSCM. Major sectors were fertilizer (28%), power (22%), CGD (16%), refinery (14%), and petrochemicals (6%). RLNG accounted for 54% of total gas consumption in the country.

#### 2. Domestic Natural Gas Gross Production:

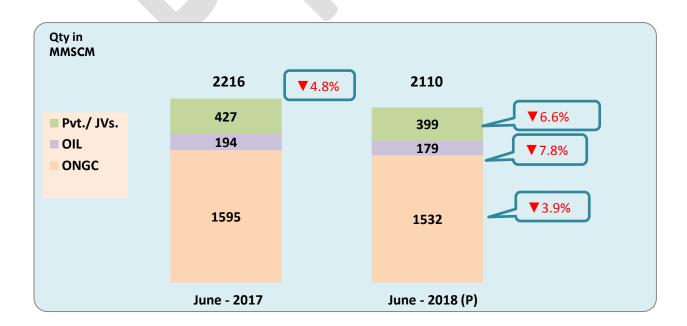




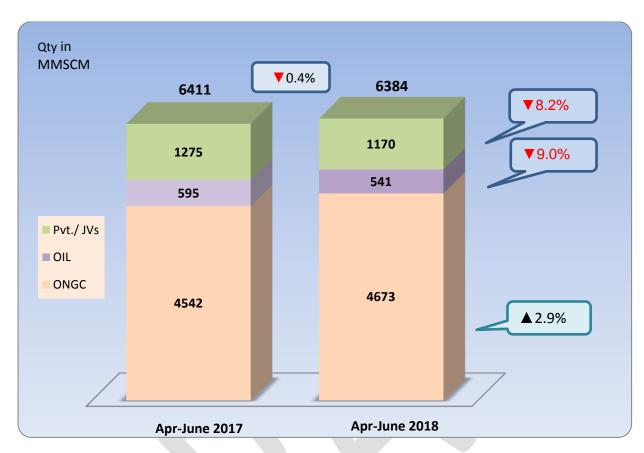


#### 3. Domestic Natural Gas Net Production for Sale:

Natural Gas producing companies use some quantity of gas for their own use as internal consumption while some quantity of gas is flared as a part of technical requirement. After flare, loss and internal consumption by gas producing companies, the net production for sale of gas to consuming sectors like power, fertilizer, CGD, refinery, petrochemicals etc. was approximately 78.8% of the gross production during June 2018.



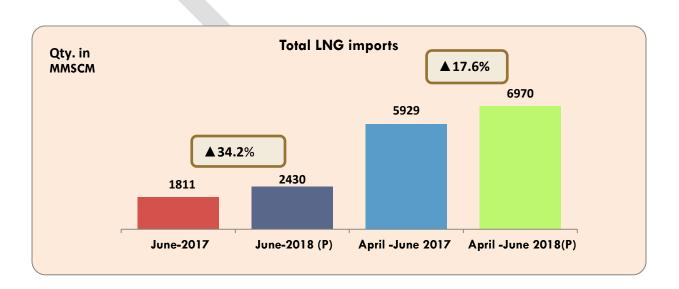




Totals may not tally due to rounding off

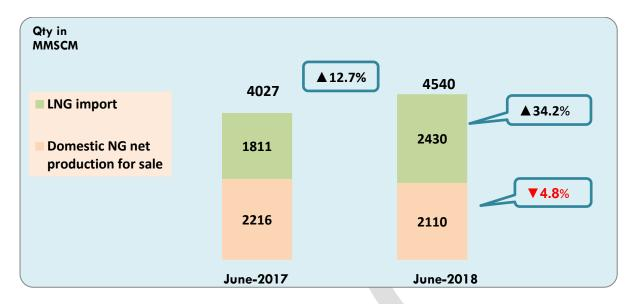
#### 4. LNG imports:

LNG was procured during the month by Petronet LNG Ltd., GAIL (India) Ltd., Gujarat State Petroleum Corporation Ltd., Reliance Industries Limited, Indian Oil Corporation Limited, Torrent Power Limited and Bharat Petroleum Corporation Limited.

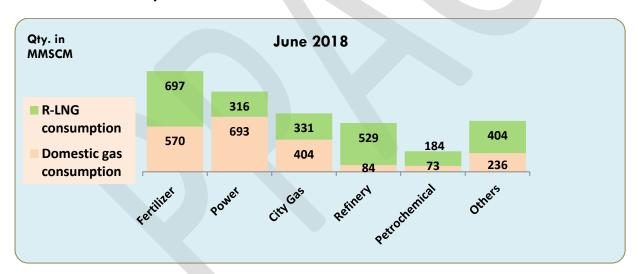




#### 5. Total Natural Gas Available for Sale:



#### 6. Sectoral Consumption of Natural Gas:



RLNG accounted for 54% of total gas consumption. Total consumption during the month of June 2018 was 4521 MMSCM.