MONTHLY REPORT

ON

Natural Gas Production, Availability and Consumption May 2019





पेट्रोलियम योजना एवं विश्लेषण प्रकोष्ठ (पेट्रोलियम एवं प्राकृतिक गैस मंत्रालय) Petroleum Planning & Analysis Cell (Ministry of Petroleum & Natural Gas)




Petroleum Planning & Analysis Cell

Monthly Report on Natural gas production, availability and consumption — May 2019

1. Highlights of the report for the month of May 2019 are as follows:

- Gross production for the month of May 2019 was 2739 MMSCM (increase of 0.4% over the corresponding month of the previous year).
- Total import of RLNG during the month of May 2019 was 2435 MMSCM (increase of 0.8% over the corresponding month of the previous year).
- Natural gas available for sale during May 2019 was 4561 MMSCM (decrease of 0.4% over the corresponding month of the previous year).
- Total consumption during May 2019 was 4565 MMSCM. Major consumers were fertilizer (27%), power (23%), CGD (17%), refinery (14%), and petrochemicals (7%).

2. Domestic Natural Gas Gross Production:



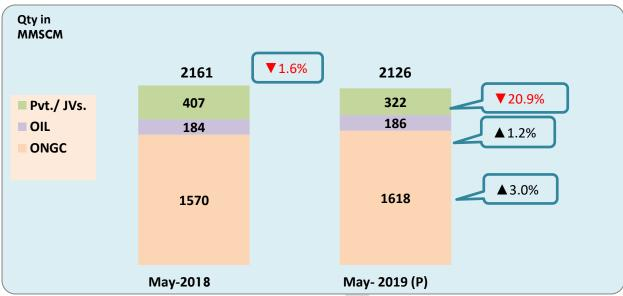
Totals may not tally due to rounding off

3. Domestic Natural Gas Net Production for Sale:

Natural Gas producing companies use some quantity of gas for their own use as internal consumption while some quantity of gas is flared as a part of technical requirement. After flare, loss and internal consumption by gas producing companies, the net production for sale of gas to consuming sectors like power, fertilizer, CGD, refinery, petrochemicals etc. was approximately 78% of the gross production during May 2019.



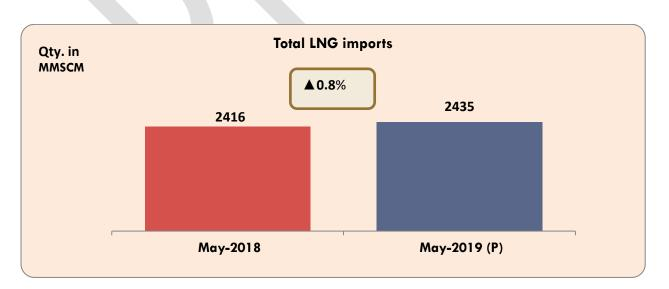
Petroleum Planning & Analysis Cell



Totals may not tally due to rounding off

4. LNG imports:

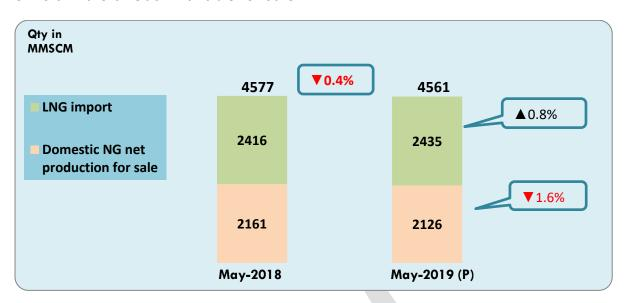
LNG was procured during the month by Petronet LNG Ltd., GAIL (India) Ltd., Gujarat State Petroleum Corporation Ltd., Reliance Industries Limited, Torrent Power Limited, Shell (formerly Hazira LNG Pvt. Ltd.), Indian Oil Corporation Limited, Bharat Petroleum Corporation Limited & others (DGCIS).



Totals may not tally due to rounding off

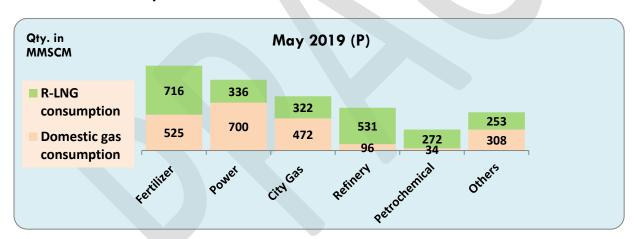
Petroleum Planning & Analysis Cell

5. Total Natural Gas Available for Sale:



Totals may not tally due to rounding off

6. Sectoral Consumption of Natural Gas:



Totals may not tally due to rounding off. Based on information provided by ONGC, OIL, DGH, GAIL, GSPCL, RIL, Torrent Power Limited, Shell Energy India Pvt. Ltd., IOCL and BPCL.

Total consumption during the month of May 2019 was 4565 MMSCM.