MONTHLY REPORT

ON

INDIGENOUS CRUDE OIL PRODUCTION, CRUDE OIL IMPORT AND PROCESSING

&

PRODUCTION, IMPORT AND EXPORT OF PETROLEUM PRODUCTS

April 2023





Petroleum Planning & Analysis Cell

(Ministry of Petroleum & Natural Gas)

Page 1 of 11

1. In this monthly report, indigenous crude oil production, imports and processing as well as production and imports/exports of petroleum products by oil companies are analyzed to assess the domestic availability of petroleum products in the country.

Highlights

- Indigenous crude oil and condensate production during April 2023 was 2.4 MMT. OIL registered a production of 0.3 MMT, ONGC registered a production of 1.6 MMT whereas PSC registered production of 0.5 MMT during April 2023.
- Total Crude oil processed during April 2023 was 21.45 MMT. Where PSU/JV Refiners processed 14.42 MMT and PVT Refiners Processed 7.03 MMT of Crude Oil. Total Indigenous Crude Oil processed was 1.97 MMT and total Imported Crude oil processed was 19.48 by all Indian Refineries (PSU+JV+PVT)
- Production of petroleum products was 22.5 MMT during April 2023, where 22.2 MMT was from Refinery production & 0.3 MMT was from Fractionator. HSD (42.1 %), MS (16.1 %), Naphtha (6.1 %) and ATF (6.0 %) have maximum share in production basket during April 2023.
- Crude oil imports were down by 8.3% during April 2023 as compared to the corresponding period of the previous year.
- POL products imports decreased by 28.3% during April 2023 as compared to the corresponding period of the previous year. Decrease in POL products imports during April 2023 were mainly due to decrease in imports of liquefied petroleum gas (LPG), fuel oil and petcoke etc.
- Exports of POL products recovered to 80.3% in April 2023 as compared to the corresponding period of the previous year. Decrease in POL products exports during April 2023 were mainly due to decrease in exports of high-speed diesel (HSD) and motor spirit (MS) etc.

Part A: Production

Monthly report on indigenous crude oil production, import & processing and production, import & export of petroleum products in the country. www.PPAC.gov.in

Page **3** of **11**

2. Indigenous crude oil and condensate production

• The percentage share of PSU upstream companies and PSC fields in overall crude oil and condensate production during April 2023 (P) is shown in figure-1 below:

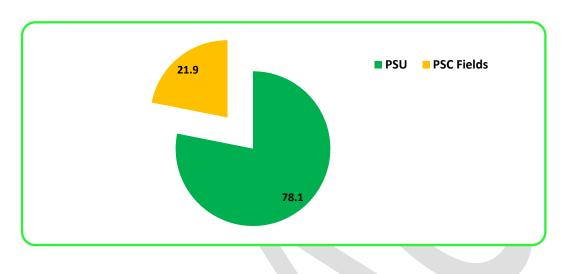


Figure-1; Percentage share in crude oil and condensate production; April 2023 (P)

• The comparison of percentage share of ONGC, OIL and PSC fields in total crude oil and condensate production during April 2023 (P) and April 2022 (P) is shown in figure-2 below:

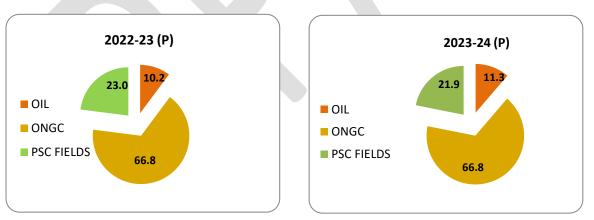


Figure-2; Percentage share in crude oil production; April

Page 4 of 11

3. Crude oil processing by Oil Companies

Analysis of crude oil processing by refineries:

• Analysis of type of crude oil processed (i.e. indigenous, imported and low sulphur & high sulphur) in Indian refineries during April 2023 (P) and April 2022 (P) is given below:

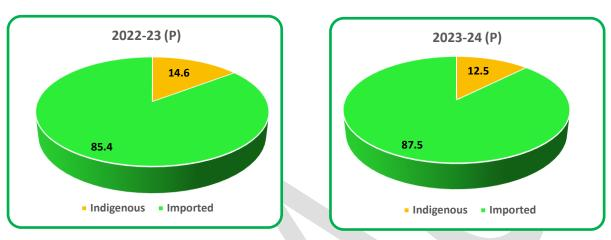


Figure-3; Percentage share of Indigenous/imported crude oil processed in PSU/JV refineries in April

Figure-4; Percentage share of indigenous and imported crude oil processed by Private refineries: April



Table-1; High Sulphur crude oil processed as percentage of total crude oil processed		
	April (P)	
	2022-23	2023-24
		Qty. in MMT
High Sulphur crude (HS)	16.5	16.8
Low Sulphur crude (LS)	5.1	4.7
Total crude processed	21.6	21.5
% Share of HS crude in total crude processed	76.6%	78.3%

Page 5 of 11

4. Production of Petroleum Products

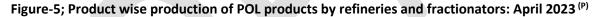
Details of production of petroleum products by refineries and fractionators during April 2023^(P) are given in Table-2.

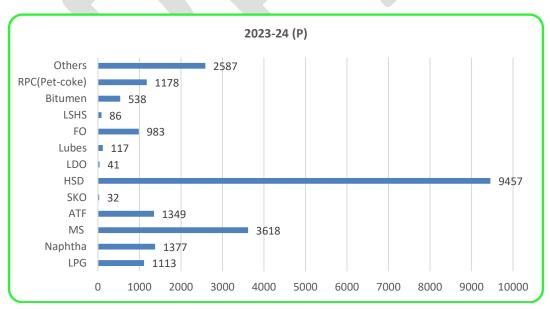
Table-2; Production of petroleum products		
(Thousand Metric Tonnes		
Products	April 2023 ^(P)	
LPG	1113	
Naphtha	1377	
MS	3618	
ATF	1349	
SKO	32	
HSD	9457	
LDO	41	
Lubes	117	
FO	983	
LSHS	86	
Bitumen	538	
RPC(Pet-coke)	1178	
Others	2587	
Total	22474	
Nata: (D): Provisional Source: Oil Companies		

Note: (P): Provisional. Source: Oil Companies

* Others include products like Propylene, solvents (Hexane, Benzene, Toluene, Xylene and Specialty solvents), Reformate, Mineral Turpentine Oil, Carbon Black Feedstock, Waxes, Sulphur etc.

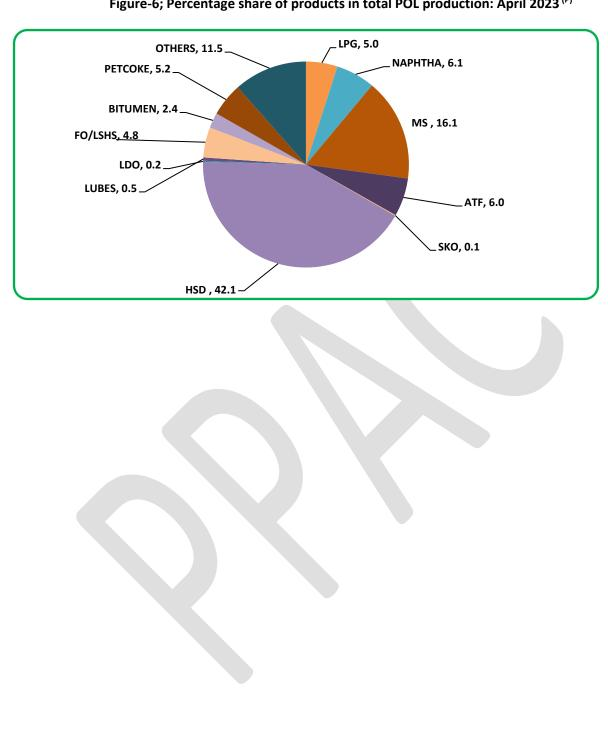
LPG: Liquefied petroleum gas, MS: Motor spirit, ATF: Aviation turbine fuel; SKO: Superior kerosene oil, HSD: High speed diesel;





Page 6 of 11

The percentage share of various products in total POL production during April 2023 is shown below:





Page **7** of **11**

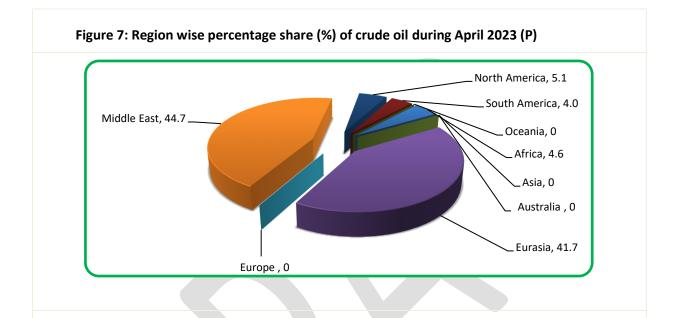
Part B: Import /Export

Page 8 of 11

5.a Import of Crude oil

Details of import of crude oil given in Table-3 below:

Table-3; Import of Crude oil		
	(Thousand Metric Tonnes)	
Import	April 2023 ^(P)	
Crude Oil	19837	



- Crude oil imports were down by 8.3% during April 2023 as compared to the corresponding period of the previous year.
- Crude oil imports from OPEC countries decreased to 48.6% of total imports during April 2023 as compared to 68.9% during April 2022.

Page **9** of **11**

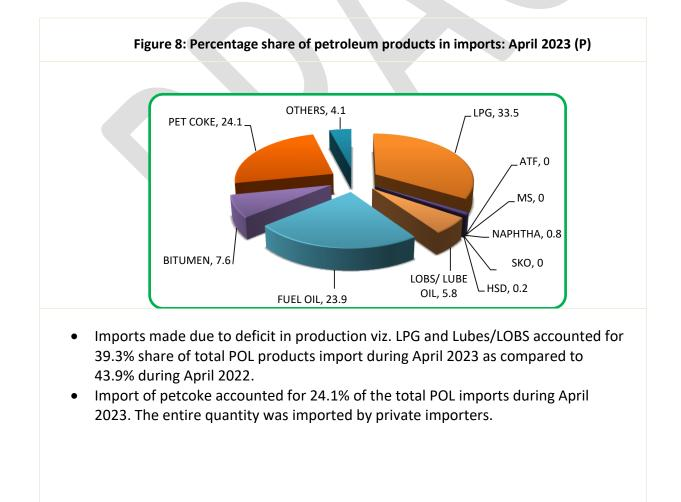
5.b Import Petroleum Products

Details of import of petroleum products given in Table-4 below:

Table-4; Import of Petroleum products		
(Thousand Metric Tonnes)		
Product	April 2023 ^(P)	
LPG	1004	
MS/ Petrol	0.001	
NAPHTHA	23	
ATF	0	
SKO	0	
HSD	6	
LOBS/LUBE OIL	173	
FUEL OIL	716	
BITUMEN	229	
PETCOKE	722	
OTHERS ^{\$}	122	
TOTAL IMPORTS	2995	

Notes: (P): Provisional. Source: Oil Companies & DGCIS, Total may not tally due to rounding off. # Private imports are prorated for April-2023 on the basis of actual data received from DGCIS for the period April-2022 to March-2023

\$ Others include Paraffin wax, Petroleum Jelly, Aviation Gas, MTBE, Reformate etc. LPG: Liquefied petroleum gas, MS: Motor spirit, ATF: Aviation turbine fuel; SKO: Superior kerosene oil, HSD: High speed diesel, MTBE: Methyl tert-butyl ether.



Page **10** of **11**

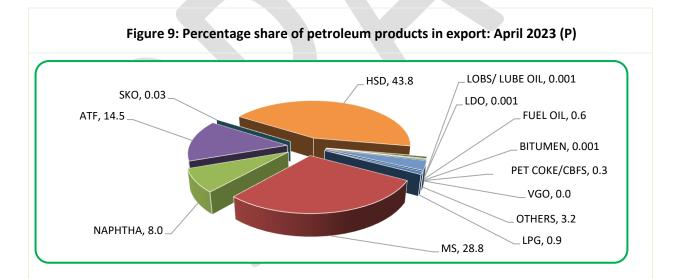
5.c Export of Petroleum Products

Table-5 Export of major Petroleum products			
(Thousand Metric Tonnes)			
Product	April 2023 ^(P)		
LPG	40		
MS	1257		
Naphtha	347		
ATF	631		
SKO	1		
HSD	1910		
LDO	0.1		
LOBS/LUBE OIL	0.03		
FUEL OIL	28		
BITUMEN	0.05		
PETCOKE	11		
VGO	0		
OTHERS [#]	140		
TOTAL EXPORT	4365		

Details of export of petroleum products given in Table-5 below:

Note: (P): Provisional. Source: Oil Companies. Total may not tally due to rounding off. # Other include Benzene, Hexane, MTO, Paraffin wax, Polypropylene, Sulphur etc.

LPG: Liquified petroleum gas, MS: Motor spirit, ATF: Aviation turbine fuel; SKO: Superior kerosene oil, HSD: High speed diesel, LDO: Light diesel oil, VGO: Vacuum gas oil, MTO: Mineral turpentine oil



 Exports of POL products recovered to 80.3% in April 2023 as compared to the corresponding period of the previous year. Decrease in POL products exports during April 2023 were mainly due to decrease in exports of high-speed diesel (HSD) and motor spirit (MS) etc.