MONTHLY REPORT (WEB)

ON

Natural Gas Production, Availability and Consumption April 2023



पेट्रोलियम योजना एवं विश्लेषण प्रकोष्ठ

(पेट्रोलियम एवं प्राकृतिक गैस मंत्रालय)

Petroleum Planning & Analysis Cell

(Ministry of Petroleum & Natural Gas)



Petroleum Planning & Analysis Cell

Monthly Report on Natural gas production, availability and consumption —
April 2023

1. Highlights of the report for the month of April 2022 are as follows:

- Gross production of natural gas for the month of April 2023 (P) was 2745 MMSCM which
 was lower by 2.9% compared with the corresponding month of the previous year.
- Total imports of LNG (provisional) during the month of April 2023 were 2,213 MMSCM
 (P) (increase of 6.5 % over the corresponding month of the previous year).
- Natural gas available for sale during April 2023 was 4449 MMSCM (decrease of 2.3% over the corresponding month of the previous year).
- Total consumption during April 2023 was 5021 MMSCM (provisional). Major consumers were fertilizer (32%), City Gas Distribution (CGD) (21%), Power (15%), Refinery (7%) and Petrochemicals (5%).

2. Domestic Natural Gas Gross Production:



Totals may not tally due to rounding off

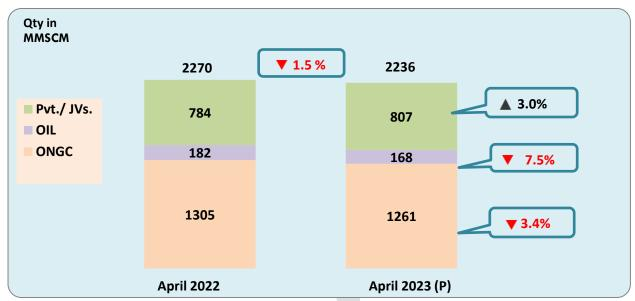
3. Domestic Natural Gas Net Production for Sale:

Natural Gas producing companies use some quantity of gas for their own use as internal consumption while some quantity of gas is flared as a part of technical requirement. After flare, loss and internal consumption by gas producing companies, the net production for sale of gas to consuming sectors like power, fertilizer, CGD, refinery, petrochemicals etc. was approximately 81.48% of the gross production during April 2023.

Note: 1BCM=1000 MMSCM

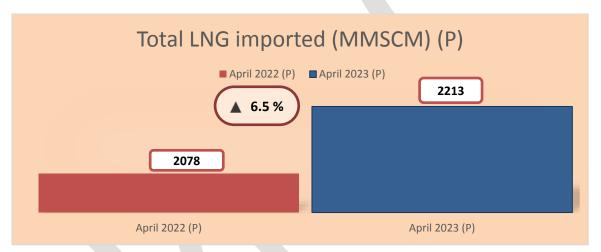


Petroleum Planning & Analysis Cell



Totals may not tally due to rounding off

4. LNG imports:



Source: DGCIS data prorated for April 2023 month.

5. Total Natural Gas Available for Sale:

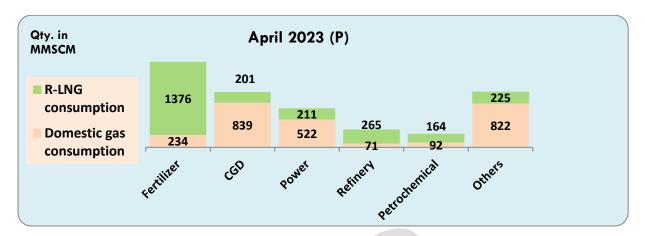


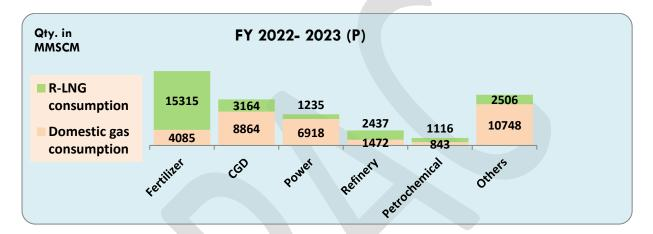
Totals may not tally due to rounding off



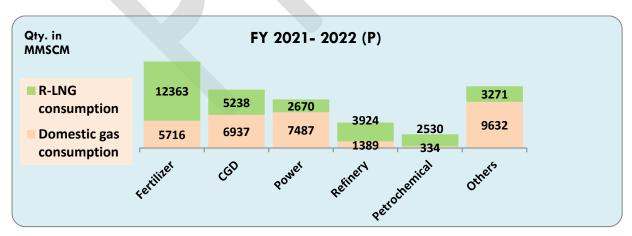
Petroleum Planning & Analysis Cell

6. Sectoral Consumption of Natural Gas:





Totals may not tally due to rounding off. Based on information provided by ONGC, OIL, DGH, GAIL, Torrent Power Limited, Shell Energy India Pvt. Ltd., BPCL, RIL (P) and IOCL. Sectoral consumption data for GSPC is prorated for the April-September 2022 period. Components of internal consumption related to VAP shrinkage, LPG Shrinkage, Captive Power Generation, supply to power houses, supply to crematoriums & schools etc. as reported by ONGC, OIL & DGH (prorated) have been updated. Others includes sectors like Internal consumption for Pipeline System, Agriculture (Tea Plantation), Industrial, Manufacturing, LPG shrinkage, Sponge Iron and Miscellaneous.



Totals may not tally due to rounding off. Based on information provided by ONGC, OIL, DGH, GAIL, Torrent Power Limited, Shell Energy India Pvt. Ltd., BPCL, RIL and IOCL. Sectoral consumption data for GSPC is prorated. Components of internal consumption related to VAP shrinkage, LPG Shrinkage, Captive Power Generation, supply to power houses, supply to crematoriums & schools etc. as reported by ONGC, OIL & DGH have been updated in the FY 2021-22.

Total consumption during the month of April-2023 was 5021 MMSCM (P).